UNITED STATES SECURITIES AND EXCHANGE COMMISSION Washington, D.C. 20549

FORM 8-K

CURRENT REPORT Pursuant to Section 13 or 15(d) of the Securities Exchange Act of 1934

Date of Report (Date of earliest event reported): November 1, 2022

OrthoPediatrics Corp. (Exact name of registrant as specified in its charter)

Delaware (State or other jurisdiction of incorporation)

001-38242

(Commission File Number)

26-1761833

(I.R.S. Employer Identification Number)

2850 Frontier Drive Warsaw, Indiana (Address of principal executive offices)

46582 (Zip Code)

Securities registered pursuant to Section 12(b) of the Act:

Title of Each Class	Trading Symbol(s)	Name of each exchange on which registered
Common Stock, \$0.00025 par value per share	KIDS	Nasdaq Global Market

Registrant's telephone number, including area code: (574) 268-6379 Not Applicable (Former name or former address, if changed since last report)

the appropriate box below if the Form 8-K filing is intended to simultaneously satisfy the filing obligation of the registrant under any of the following provisions: Written communications pursuant to Rule 425 under the Securities Act (17 CFR 230.425) Soliciting material pursuant to Rule 14a-12 under the Exchange Act (17 CFR 240.14a-12) Check

Pre-commencement communications pursuant to Rule 14d-2(b) under the Exchange Act (17 CFR 240.14d-2(b))

Pre-commencement communications pursuant to Rule 13e-4(c) under the Exchange Act (17 CFR 240.13e-4(c))

Indicate by check mark whether the registrant is an emerging growth company as defined in Rule 405 under the Securities Act (17 CFR 230.405) or Rule 12b-2 under the Exchange Act (17 CFR 240.12b-2).

Emerging growth company 🗵

If an emerging growth company, indicate by check mark if the registrant has elected not to use the extended transition period for complying with any new or revised financial accounting standards provided pursuant to Section 13(a) of the Exchange Act 🖾

Item 7.01. Regulation FD Disclosure.

The executive officers of OrthoPediatrics Corp. have several upcoming presentations to representatives of investors and analysts. The officers intend to use the material filed as Exhibit 99.1 herewith, in whole or in part, as part of those presentations.

The information in this Item 7.01, including the information incorporated by reference herein from Exhibit 99.1, is furnished pursuant to Item 7.01 of Form 8-K and shall not be deemed "filed" for purposes of Section 18 of the Securities Exchange Act of 1934, as amended (the "Exchange Act"), or incorporated by reference in any filing under the Securities Act of 1933, as amended, or the Exchange Act, except as shall be expressly set forth by specific reference in such a filing.

Item 9.01. Financial Statements and Exhibits.

(d) Exhibits

Exhibit No.

<u>lo.</u>	Description
<u>99.1</u>	Orthopediatrics Corp. Investor Presentation dated November 2022
104	Cover Page Interactive Data File (embedded within the Inline XBRL document).

* * * * * *

SIGNATURE

Pursuant to the requirements of the Securities Exchange Act of 1934, the Registrant has duly caused this report to be signed on its behalf by the undersigned hereunto duly authorized. OrthoPediatrics Corp.

Date: November 1, 2022

By:

/s/ Daniel J. Gerritzen Daniel J. Gerritzen, General Counsel and Secretary

- 2 -



Disclaimer

Forward-Looking State

This presentation includes "forward-looking statements" within the meaning of U.S. federal securities laws. You can identify forward-looking statements by the use of words such as "may," "might," "will," "should," "expect," "plan," "anticipate," "could," "believe," "setimate," "project," "target," "predict," "intend," "future," "goals," "potential," "objective," "would," and other similar expressions. Forward-looking statements involve risks and uncertainties, many of which are beyond OrthoPediatrics' control. Important factors could cause actual results to differ materially from those in the forward-looking statements, including, among others: the risks related to COVID-19, the impact such pandemic may have on the demand for our products, and our ability to respond to the related challenges; and the risks, uncertainties and factors set forth under "Risk Factors" in OrthoPediatrics' Annual Report on Form 10-K filed with the SEC on March 3, 2022, as updated and supplemented by our other SEC reports filed from time to time. Forward-looking statements speak only as of the date they are made. OrthoPediatrics assumes no obligation to update forward-looking statements to reflect actual results, subsequent events, or circumstances or other changes affecting such statements except to the extent required by applicable securities laws.

Use of Non-GAAP Financial Measures

This presentation includes certain non-GAAP financial measures such as organic revenue, adjusted diluted earnings (loss) per share and Adjusted EBITDA, which differ from financial measures calculated in accordance with U.S. generally accepted accounting principles ("GAAP"). Sales on an organic basis excludes from our reported net revenue growth the impacts of revenue from any acquired business that have been owned for less than one year. We believe that providing the non-GAAP organic revenue is useful as a way to measure and evaluate our underlying performance consistently across the periods presented. Adjusted earnings (loss) per share in this presentation represents diluted earnings (loss) per share on a GAAP basis, plus the accreted interest attributable to acquisition installment payables, the fair value adjustment of contingent consideration, trademark impairment, acquisition related costs, non-recurring professional fees, accrued legal settlement costs and minimum purchase commitment costs. The fair value adjustment of contingent consideration is associated with our estimates of the value of earn-outs in connection with certain acquisitions and the non-recurring professional fees, accrued legal settlement costs, and innum purchase commitment costs. The fair value adjustment of contingent consideration, trademark impairment, stock-based compensation expense, far value adjustment of contingent consideration, acquisition related costs, non-ceurring professional fees, accrued legal settlement costs, and the cost of minimum purchase committements. The Company believes the non-GAAP measures provided in this erings relaxe class, provision for income taxes (beneffl), depreciation and anotization, trademark impairment, stock-based compensation expense, sa supplemental information because they are frequently used by analysts, investors and other point process, including financial measures and should not be considered and, accurated for planning purposes, including financial measure and should not be considered and

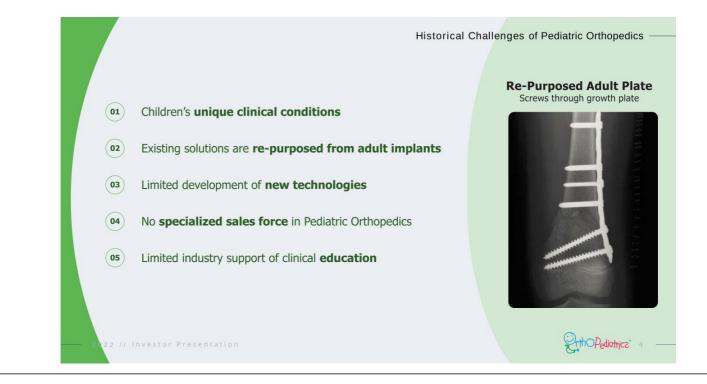


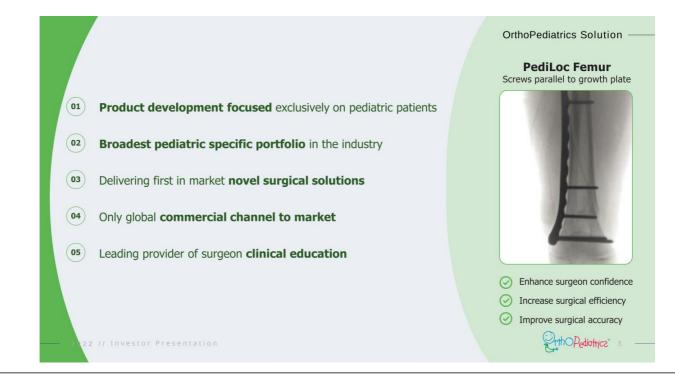
OrthoPediatrics was founded on the **cause** of impacting the lives of children with orthopedic conditions

610,000+


pediatric patients treated since inception¹

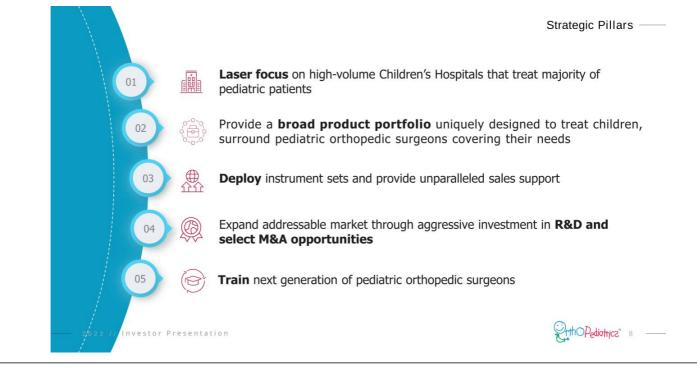
PrthOPediatrice"

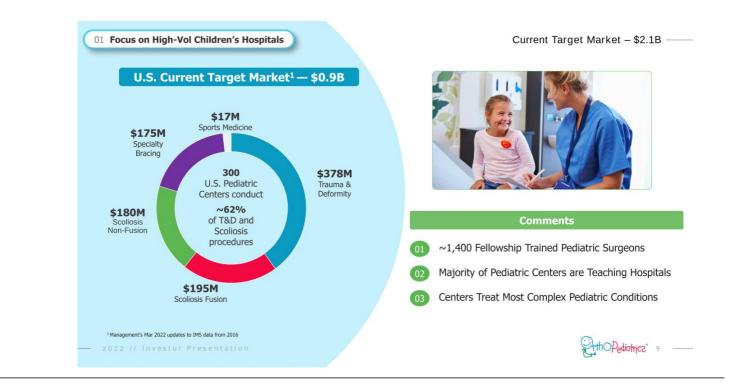


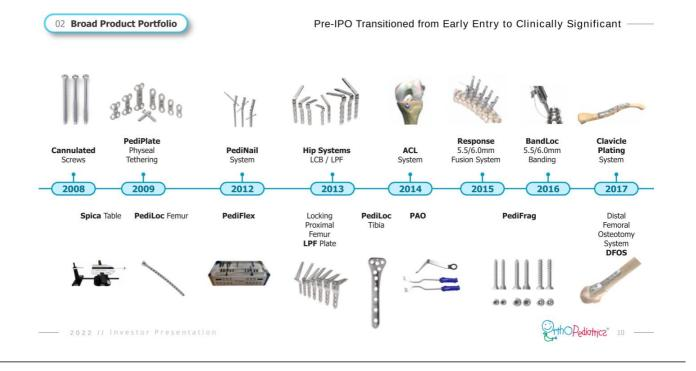




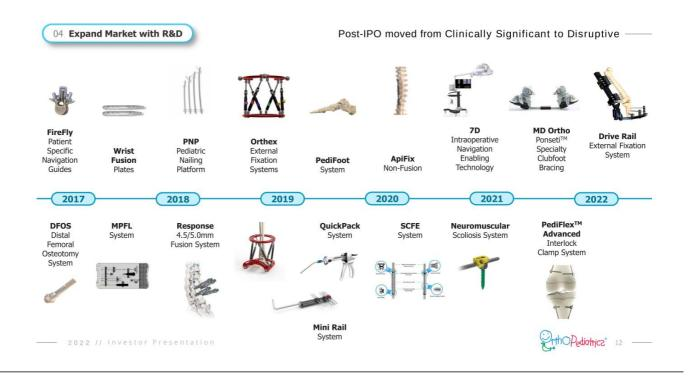


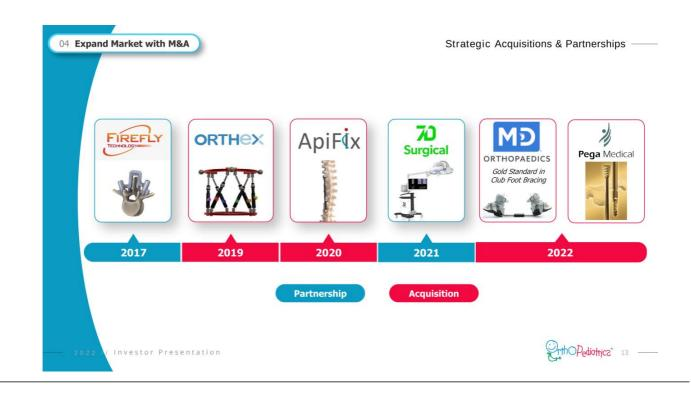












04 Expand Market with M&A

MD Orthopaedics

- Develops, manufactures and sells the patented Mitchell Ponseti Ankle-Foot Orthosis (AFO) to treat clubfoot
- Dr. Ignacio Ponseti developed the gold standard for treating clubfoot which has >90% success rate
- Casting is used from 0-3mos then bracing from 3mos-4 years. Requires multiple sizes as child grows creating repeat revenue.
- Products sold in 90 countries including e-commerce
 platform direct to consumers
- Approximately 80% of a pediatric surgeon's treatment time is non-surgical
- Creates a profitable platform business for OP to develop and manufacture best-in-class specialty bracing with speed to market (class 1 device) as well as no consignment inventory required to grow the business

Terms:

- Closed April 1, 2022
- \$8.2M cash, \$8.9M shares, \$2.5M RSA

2022 // Investor Presentation

<section-header><section-header><section-header><image><image><image>

Acquired Innovative Technologies -

Pega Medical

- Developed the Fassier-Duval Telescopic Intramedullary Nail System (FD Nail)
- FD Nail is cutting-edge implant designed to treat bone deformities in children with Osteogenesis Imperfecta without disrupting their normal growth
- Pega offers 7 products in total, 6 of which focus on limb deformity correction, and 1 trauma
- Products sold in 70 countries including e-commerce
 platform direct to consumers
- Approximately 35,000 children suffer from Osteogenesis Imperfecta in the U.S.

Terms:

- Closed July 5, 2022
- \$31M cash, \$2M stock



Pega Medical

Fassier-Duval Telesco System

Telescopic IM SystemTM The nail that grov with your patient





04 Expand Market with M&A

Orthex

- Disruptive software complements ex-fix frame
- Expands addressable market
- Serve 85% of procedures, up from 65%
 Significantly simplifies surgical planning and alignment
- Enables participation in most complex surgeries

ApiFix

- Disruptive non-fusion technology
- Viable alternative to failed bracing & spinal fusion
- Posterior, minimally invasive approach
- Motion preserving capabilities
- Granted FDA HDE approval



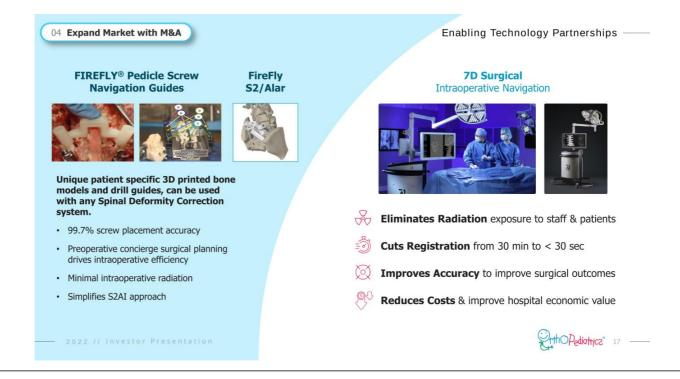


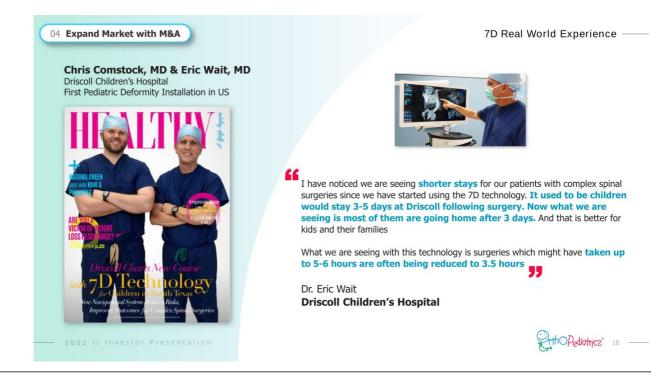
Acquired Innovative Technologies

- Acquired software-based and non-fusion
 - technologies
- Significant sales synergies with legacy portfolio
- Expands critical KOL network
- Provides surgeons broadest product portfolio



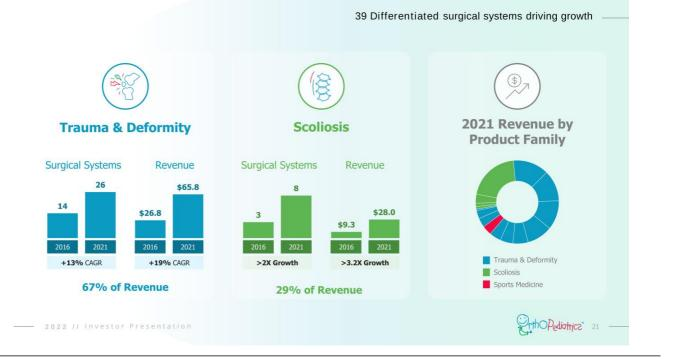
PrthOPediatrics 16 -

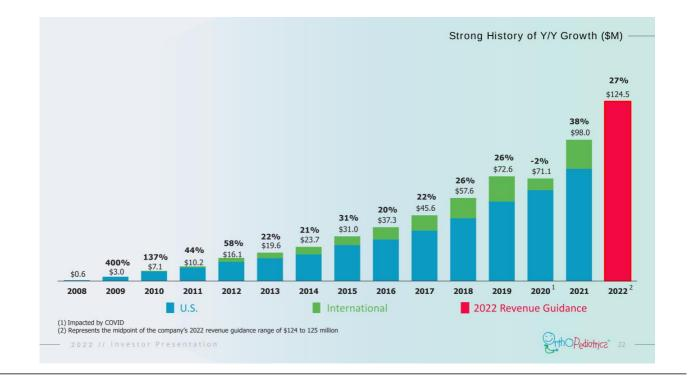
















(\$ in Millions)

	FY 2018	FY 2019	FY 2020	FY 2021		3Q 2022
Revenue	\$57.6	\$72.6	\$71.1	\$98.0		\$35.0
Growth %	26%	26%	(2%)	38%		39%
Gross profit	\$42.7	\$54.6	\$55.0	\$73.4		\$25.9
Margin %	74%	75%	77%	75%		74%
Operating expenses	\$52.2	\$63.7	\$81.8	\$91.4		\$32.9
Operating loss	(\$9.5)	(\$9.1)	(\$26.8)	(\$18.0)		(\$7.0)
Net (loss) income	(\$12.0)	(\$13.7)	(\$32.9)	(\$16.2)		\$18.5
Net loss per share ¹	(\$0.96)	(\$0.94)	(\$1.82)	(\$0.84)		\$0.88

2022 // Investor Presentation
 Net loss per share attributable to common stockholders – basic and diluted

OrthOPediatrics 25

	En	Three Months Ended September 30,		
Product Sales by geography	2022	2021		
As reported:				
U.S.	\$26.6	\$19.4		
International	\$8.4	\$5.7		
Less impact from acquisitions:				
U.S.	\$2.3	-		
International	\$2.1	-		
Organic revenue:				
U.S.	\$24.3	\$19.4		
International	\$6.3	\$5.7		
Total Organic Revenue	\$30.6	\$25.1		

Organic Revenue Reconciliation —					
	Three Months Ended September 30,				
Product Sales by category	2022	2021			
As reported:					
Trauma and deformity	\$23.9	\$16.8			
Scoliosis	\$10.0	\$7.3			
Sports medicine/other	\$1.1	\$1.0			
Less: impact from acquisitions					
Trauma and deformity	\$4.4	-			
Scoliosis	-	-			
Sports medicine/other	-	-			
Organic revenue:					
Trauma and Deformity	\$19.5	\$16.8			
Scoliosis	\$10.0	\$7.3			
Sports medicine/other	\$1.1	\$1.0			
Total Organic Revenue	\$30.6	\$25.1			
	Prthop.	ediatrice 26			

2022 // Investor Presentation

	Three Months Ended September 30,		
	2022	2021	
Net loss	\$18.5	(\$2.2)	
Interest expense, net	\$0.7	\$0.5	
Other income	\$0.9	(\$0.3)	
Provision for income tax (benefit)	(\$4.1)	(\$0.3)	
Depreciation and amortization	\$3.3	\$2.7	
Trademark impairment	\$3.6		
Stock-based compensation	\$1.8	\$1.4	
Fair value adjustment of contingent consideration	(\$23.0)	(\$1.4)	
Acquisition related costs	\$0.05	÷	
Non-recurring professional fees	-	-	
Accrued legal settlement costs	÷	÷	
Minimum purchase commitment cost	\$0.1		
Adjusted EBITDA	\$1.9	\$0.5	

	En	Months ided nber 30,	
	2022	2021	
Earnings (loss) per share, diluted (GAAP)	\$0.87	(\$0.11)	
Accretion of interest attributable to acquisition installment payments	\$0.02	\$0.03	
Fair value adjustment of contingent consideration	(\$1.12)	(\$0.07)	
Trademark impairment	\$0.18		
Acquisition related costs	-	-	
Nonrecurring professional fees	-	-	
Accrued legal settlement costs	-	-	
Minimum purchase commitment cost	-	-	
Earnings (loss) per share, diluted (non-GAAP)	(\$0.05)	(\$0.15)	

(\$ in Millions) As of September 30, 2022

Assets	
Cash & short-term investments	\$121.6
Account receivable	\$26.2
Inventory (net)	\$74.0
Other current assets	\$2.8
Total Current Assets	\$224.6
PP&E (net)	\$36.3
Intangibles and goodwill	\$169.2
Total Assets	\$430.1

Liabilities	
Accounts payable	\$10.9
Debt	\$0.9
Accrued comp. & other liab.	\$16.0
Acquisition pay. & cont. consideration	\$18.9
Paid-in capital	\$559.3
Accumulated deficit (net)	(\$168.9)
Accumulated other comprehensive income	(\$7.1)
Total Liabilities / Equity	\$430.1

2022 // Investor Presentation

Prth Opediatrice 29



